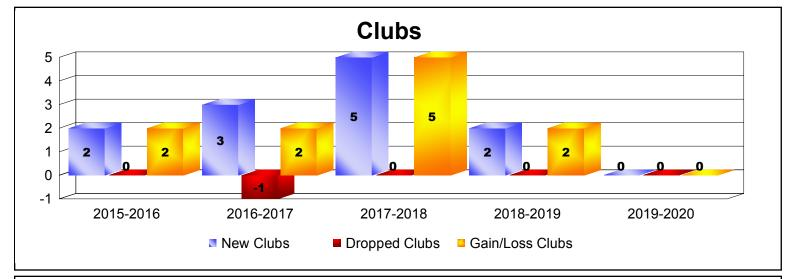
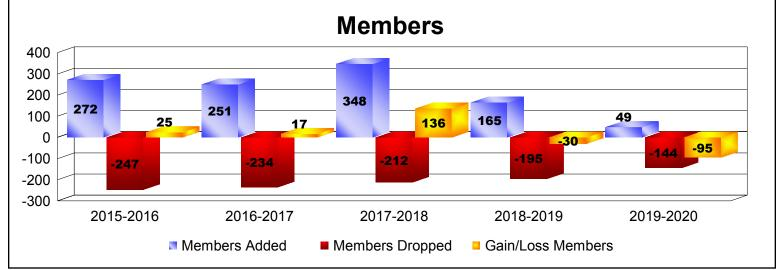
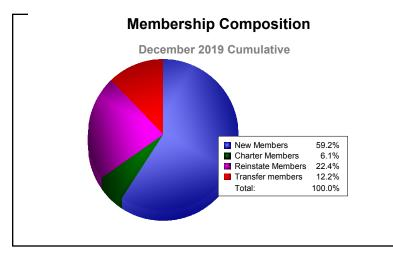
District 310 E

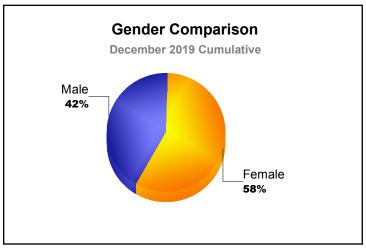
As of December 2019 Cumulative

Year	New Clubs	Dropped Clubs	Gain/ Loss Clubs	New Members	Charter Members	Reinstate Members	Transfer Members	Total Member Added	Total Members Dropped	Gain/ Loss Members
2015-2016	2	0	2	199	44	28	1	272	-247	25
2016-2017	3	-1	2	148	78	22	3	251	-234	17
2017-2018	5	0	5	225	119	1	3	348	-212	136
2018-2019	2	0	2	108	48	6	3	165	-195	-30
2019-2020	0	0	0	29	3	11	6	49	-144	-95
Average	2	0	2	142	58	14	3	217	-206	11









MBR0065 Page 1 of 1 1/6/2020 4:33:05AM